





BAV16W SCHOTTKY BARRIER DIODE



Features

- Fast switching speed
- Surface mount package ideally suited for automatic insertion
- For general purpose switching applications
- High conductance
- Terminals finish: 100% Pure Tin
- This is a Pb Free Device
- All SMC parts are traceable to the wafer lot
- Additional testing can be offered upon request

Circuit Diagram



Mechanical Data

- Case: SOD-123, Molded Plastic
- Terminals: Plated leads Solderable per MIL-STD-202,
 - Method 208
- Polarity: Cathode Band
- Weight: 0.01 grams(approx.)
- Marking: T6

Maximum Ratings @T_A=25°C unless otherwise specified

Single Phase, half wave, 60Hz, resistive or inductive load. For capacitive load, derate current by 20%.

Characteristic	Symbol	Limit	Units
Non-Repetitive Peak Reverse Voltage	V _{RM}	100	V
Peak Repetitive Reverse Voltage Working Peak Reverse Voltage DC Blocking Voltage	V _{RRM} V _{RWM} V _R	75	V
RMS Reverse Voltage	$V_{R(RMS)}$	71	V
Forward Continuous Current	I _{FM}	300	mA
Average Rectified Output Current	lo	150	mA
Non-Repetitive Peak Forward Surge Current 8.3ms Single half sine-wave superimposed on rated load (JEDEC Method)	I _{FSM}	2	А
Power Dissipation	P _d	400	mW
Typical Thermal Resistance Junction to Ambient	$R_{\theta JA}$	250	°C/W
Junction Temperature Range	TJ	150	°C
Storage Temperature Range	T _{STG}	-55 to +150	°C

- China Germany Korea Singapore United States
 - http://www.smc-diodes.com sales@ smc-diodes.com •





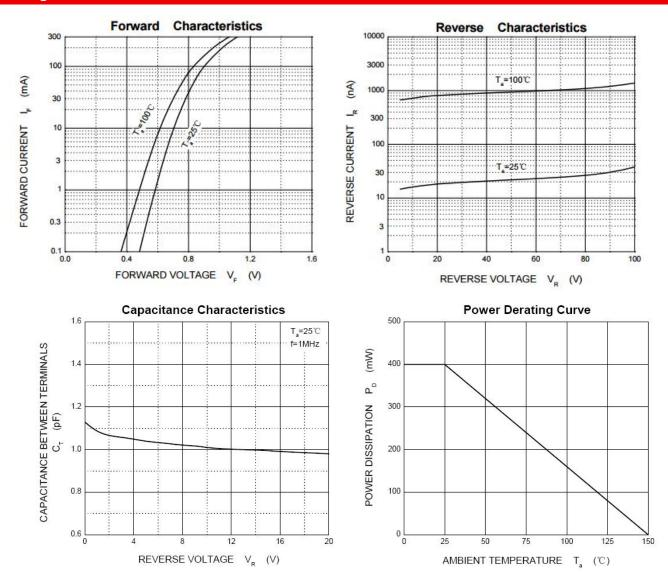


Electrical Characteristics @T_A=25°C unless otherwise specified

Characteristic	Symbol	Max	Unit	Test Condition
Forward Voltage*	V _F	0.715 0.855 1.0 1.25	V	I _F =1mA I _F =10mA I _F =50mA I _F =150mA
Reverse Leakage Current*	I _R	1	μA	V _R =75V
Capacitance between terminals	Ст	2	pF	V _R =0V,f=1.0MHz
Reverse recovery time	t _{rr}	4	ns	$I_F = I_R = 10$ mA, $I_{rr} = 0.1 \times I_R$, $R_L = 100$ Ω

^{*} Pulse width < 300 μ s, duty cycle < 2%

Ratings and Characteristics Curves



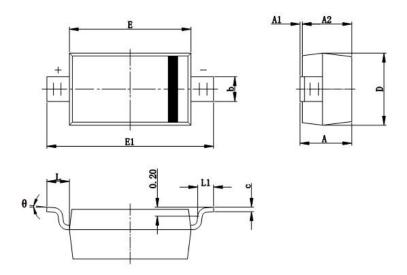
- China Germany Korea Singapore United States
 - http://www.smc-diodes.com sales@ smc-diodes.com •







Mechanical Dimensions SOD-123



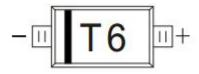
OVMBOL	Millimeters		Inches	
SYMBOL	MIN.	MAX.	MIN.	MAX.
Α	1.050	1.250	0.041	0.049
A1	0.000	0.100	0.000	0.004
A2	1.050	1.150	0.041	0.045
b	0.450	0.650	0.018	0.026
С	0.080	0.150	0.003	0.006
D	1.500	1.700	0.059	0.067
E	2.600	2.800	0.102	0.110
E1	3.550	3.850	0.140	0.152
L	0.500 REF.		0.020 REF.	
L1	0.250	0.450	0.010	0.018
θ	0°	8°	0°	8°

Ordering Information

Device	Package	Shipping
BAV16W	SOD-123	2000noo / rool
DAVIOV	(Pb-Free)	3000pcs / reel

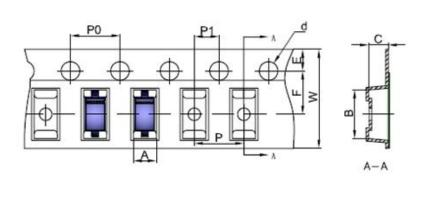
For information on tape and reel specifications, including part orientation and tape sizes, please refer to our tape and reel packaging specification.

Marking Diagram



T6 = Marking code

Carrier Tape Specification SOD-123



SYMBOL	Millimeters		
STIVIDUL	Min.	Max.	
Α	1.80	1.90	
В	3.89	3.99	
С	1.52	1.62	
d	1.45	1.65	
E	1.65	1.85	
F	3.40	3.60	
Р	3.90	4.10	
P0	3.90	4.10	
P1	1.90	2.10	
W	7.90	8.30	

- China Germany Korea Singapore United States
 - http://www.smc-diodes.com sales@ smc-diodes.com •







DISCLAIMER:

- 1- The information given herein, including the specifications and dimensions, is subject to change without prior notice to improve product characteristics. Before ordering, purchasers are advised to contact the SMC Diode Solutions sales department for the latest version of the datasheet(s).
- 2- In cases where extremely high reliability is required (such as use in nuclear power control, aerospace and aviation, traffic equipment, medical equipment, and safety equipment), safety should be ensured by using semiconductor devices that feature assured safety or by means of users' fail-safe precautions or other arrangement.
- 3- In no event shall SMC Diode Solutions be liable for any damages that may result from an accident or any other cause during operation of the user's units according to the datasheet(s). SMC Diode Solution assumes no responsibility for any intellectual property claims or any other problems that may result from applications of information, products or circuits described in the datasheets.
- 4- In no event shall SMC Diode Solutions be liable for any failure in a semiconductor device or any secondary damage resulting from use at a value exceeding the absolute maximum rating.
- 5- No license is granted by the datasheet(s) under any patents or other rights of any third party or SMC Diode Solutions.
- 6- The datasheet(s) may not be reproduced or duplicated, in any form, in whole or part, without the expressed written permission of SMC Diode Solutions.
- 7- The products (technologies) described in the datasheet(s) are not to be provided to any party whose purpose in their application will hinder maintenance of international peace and safety nor are they to be applied to that purpose by their direct purchasers or any third party. When exporting these products (technologies), the necessary procedures are to be taken in accordance with related laws and regulations..